		Order no.:	Vent
Base Price - £1608.00			Rigid f wheel
			Article num
Valid from 01.01.24 to 31.12.24 Please ensure you are using the latest or	der form		
Provide estimate only	□ Order		
Attachment for custom fabric	cation enclose	ed	
Billing address/customer number Delivery address			Standard
			Aluminiu
Sales person By placing the order, you agree to comply		gnature tions for use/service ma-	 Rigid axl Foot plat setting o Nylon se black Back sup Aluminiu
nuals for accessories and products of oth with an Ottobock product, in addition to of the respective Ottobock products. Also and accepted, our general terms and con	er manufacturers the instructions f o you confirm to h	when combining them for use/service manuals nave read, understood	Wheel caHollow rKnee lev
placing an order, to conduct your own co cordance with national requirements if a attachments that do not meet the specifi service manuals	nd when you imp	lement modifications or	rigid, max. SW 28 cm SW 46 cm

tus frame adaptive chair

nber: 480A25=00000_K



equipment

- ım tube frame
- e
- te with different angle and height ptions
- at and back support upholstery,
- port, folding/angle-adjustable
- ım side panels
- amber selectable in 3° increments
- ims with high-pressure tyres
- er wheel lock

user weight:

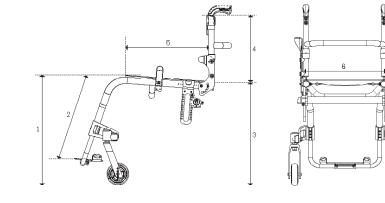
- 44 cm: 100 kg/220 lbs - 50 cm: 140 kg/308 lbs

Seat measurements in cm										
Seat width SW*	□ 28 □ 40	☐ 30 ☐ 42	☐ 32 ☐ 44	☐ 34 ☐ 46	☐ 36 ☐ 48	☐ 38 ☐ 50				
Seat depth SD 30 42		☐ 32 ☐ 44	☐ 34 ☐ 46	☐ 36 ☐ 48	□ 38 □ 50	40				
* SW Ventus = distance	between side	panels								
Seat height measure	ments in cm	l								
Anterior seat height	(ASH)	☐ 42 ☐ 50	☐ 43 ☐ 51	☐ 44 ☐ 52	☐ 45 ☐ 53	☐ 46 ☐ 54	47	48	49	
Seat height measure	Seat height measurements in cm									
Posterior seat height (PSH)		☐ 33 ☐ 41 ☐ 49	☐ 34 ☐ 42 ☐ 50	☐ 35 ☐ 43 ☐ 51	☐ 36 ☐ 44 ☐ 52	☐ 37 ☐ 45 ☐ 53	□ 38 □ 46	☐ 39 ☐ 47	☐ 40 ☐ 48	

The number codes contained in this order form are not intended to be used as article numbers for spare parts orders. Please use the spare parts catalogue for spare parts orders.

Wheelchair measurements*

- 1 Anterior seat height (ASH) = ground to top of seat upholstery
- 2 Lower leg length (LL) = top of seat upholstery to top of foot plate (without seat cushion)
- 3 Posterior seat height (PSH) = ground to top of seat upholstery
- 4 Back support height (BH) = top of seat tube to top of back support upholstery
- 5 Seat depth (SD) = front of seat upholstery to back support tube
- 6 Seat width (SW) = outside edge of frame tube to outside edge of frame tube



* This information will help to support user-oriented settings and product development. Ottobock guarantees the confidential and purely internal use of these data.

Increase in overall width because of the wheel camber setting of the drive wheels (in cm)

Wheel camber	22" drive wheel	24" drive wheel	25" drive wheel
3°	< 6	6	> 6
6°	< 12	12	> 12
9°	< 18	18	> 18

Lower leg length (in cm)

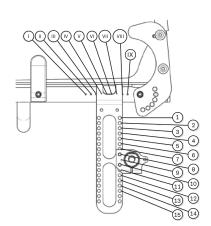
Measured from top of seat uphol- stery to top of foot plate				
Short lower leg length	32 – 39 cm			
LL	39 – 50 cm			

Seat height table Posterior seat height¹ in cm

Drive wheel	Axle with	Slider			
size	camber	Medium	Long		
22"	0°/3°	35 – 44	35 – 49		
	6°	34 - 43	34 - 48		
	9°	33 – 42	33 – 47		
24"	0°/3°	38 – 46	38 – 52		
	6°	37 – 46	37 – 51		
	9°	36 – 45	36 – 50		
25"	0°/3°	39 – 48	39 – 53		
	6°	38 – 47	38 – 52		
	9°	37 – 46	37 – 51		

¹ The anterior seat height depends on the selected wheel size, caster fork and mounting position. Specified at 0° seat inclination, without seat cushion. A manufacturing tolerance of 10 mm applies to all measurements.

Drive wheel position (centre of gravity)



Front frame angle				
MA 20		75°		Inclusive
MA 21		85°		Inclusive
Abduction/offset				
MA 06		4 cm, abduction (seat widths up to 36 cm)		Inclusive
MA 14		0 cm, offset		Inclusive
MA 15		2 cm, offset (≥ SW 32 cm)		Inclusive
MA 16		4 cm, offset (≥ SW 36 cm)		Inclusive
Frame accessories				
MA 51		Tip-assist, right		£98.00
MA 52		Tip-assist, left		£98.00
MA 55		Anti-tipper, right		£122.00
MA 56		Anti-tipper, left		£122.00
MA 60		Frame pad		£81.00
Caster wheels		-	dimensions in mm	
MF 30		4" solid rubber, black	100 × 32	Inclusive
MF 35		4" soft caster, aluminium	100×38	£156.00
MF 31		5" solid rubber, black	125 × 32	Inclusive
MF 36		5" soft caster, aluminium	125 × 38	£156.00
MF 04		5.5" soft caster, grey	140×40	Inclusive
MF 05		6" pneumatic, grey	150×30	Inclusive
MF 32		6" solid rubber, black	155 × 33	Inclusive
MF 37		6" soft caster, aluminium	150 × 38	£156.00
Caster forks	-			
MF 90		Caster forks, standard		Inclusive
MF 94		Design caster forks		£171.00
MX 30		Froglegs, suspension caster forks		£439.00
Length of fork				
MF 80		Long		Inclusive
MF 81		Short		Inclusive
MF 82		Extra short		Inclusive
Wheelbase broaden	ing			
MF 99		10 mm		£39.00
MF 99		15 mm		£39.00
Drive wheel size		1		
MG 01		22"		Inclusive
MG 02		24"		Inclusive
MG 00		25"		Inclusive
	n (ac			
Drive wheel positio				
		III IV V VI XII XIII (only in combination with wheels)		

Seat height table Anterior seat height (in cm)

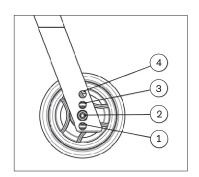
Caster wheel	Caster fork, standard					
size	Extra short	Short	Long			
4"	42 – 44	45 – 48	49 – 51			
5"	-	45 – 49	49 – 53			
5.5"	-	47 – 49	50 – 53			
6"	_	47 – 49	50 – 53			

Caster wheel		Caster for	fork, design			
size	Extra short	Short	Long			
4"	42	46 – 49	50 – 53			
5"	_	46 – 50	50 – 53			
5.5"	-	48 – 51	51 – 54			
6"	-	50 – 51	51 – 54			

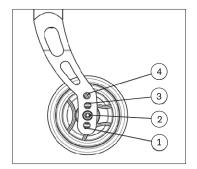
Caster wheel	Caster fork, froglegs				
size	Short	Long			
4"	48 – 50	50 – 52			
5"	50 – 51	52 – 53			
6"	51 – 52	53 – 54			

Otto Bock Mobility Solutions Plc - 32 Parsonage Road, Englefield Green, Egham, Surrey, TW20 0LD - Tel 01784 744900 - Email bockuk@ottobock.com - Web www.ottobock.com/en-uk

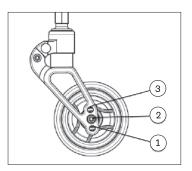
The values indicated are theoretically determined values. Max. deviation of 1 cm. The anterior seat height depends on the selected wheel size, caster fork and mounting position. Please refer to the seat height table! Specified without seat cushion at 0° seat inclination.



Caster fork, standard



Caster fork, design



Caster fork, froglegs

Axle with camber								
MG 40		0°				Inclusive		
MG 41		3°				Inclusive		
MG 42] 6° Inclusive						
MG 43 🔲 9° Inclusi								
Drive wheel rim			22"		25"			
MG 06		Hollow rim	•	•	•	Inclusive		
MG 10		Spinergy SPOX		•		£974.00		
MG 11		Spinergy LX		•		£1255.00		
MG 15		Infinity Ultralight (not possible in combination with MG 34)	•	•	•	£113.00		
Tyres					25"			
MG 31		Schwalbe RightRun 1"	•	•	•	Inclusive		
MG 34		PU 1" (not possible in combination with MG 15)		•		Inclusive		
MG 341		PU 1", black (not possible in combination with MG 15)		•		Inclusive		
MG 37		Schwalbe Marathon Plus Evolution 1"	•	•	•	£133.00		
MG 371		Schwalbe Marathon Plus Evolution 1.1"		•		£70.00		
Drive wheel attach	ment	device						
MG 75		Short (max. posterior seat height 43 cm)				Inclusive		
MG 76		Medium (max. posterior seat height 47 cm)						
MG 77		Long (max. posterior seat height 53 cm)				Inclusive		
Handrims			22"		25"			
MG 52		Aluminium, silver anodised, high	•	•	•	Inclusive		
MG 53		Aluminium, silver anodised, low	•	•		£14.00		
MG 54		Rubber-coated, high	•	•	•	£156.00		
MG 56		Stainless steel, polished, high	•	•	•	£60.00		
MG 57		Stainless steel, polished, low	•	•		£60.00		
MG 63		CURVE L (anodised)		•	•	£515.00		
MG 64		CURVE L Grip for users with limited gripping function		•	•	£567.00		
MG 65		GEKKO, ergonomic handrim		•	•	£558.00		
Handrim mounting			22"		25"			
MG 70		Narrow mounting position (15 mm)	•	•	•	Inclusive		
MG 71		Wide mounting position (25 mm)	•	•	•	Inclusive		
Wheelbase extensio	n							
MG 85		With second axle				£444.00		
MG 86		Single				£291.00		
MG 46		Without				Inclusive		
Drive wheel accesso	ries							
MG 87		High-pressure air pump, 14 bar				£117.00		
Shock absorber								
MG 97		"Soft" degree of damping (up to 60 kg)				£598.00		
MG 98		"Medium" degree of damping (61 kg to 100 kg)				£598.00		
MG 99		"Hard" degree of damping (101 kg to 140 kg)				£598.00		



MA 51 Tip-assist, right



MA 56 Anti-tipper, left



MG 76 Drive wheel attachment device, long (with accessory mount for antitipper/tip-assist)



MG 85 Wheelbase extension with second axle



MH 04 Knee lever wheel lock, enhanced



ME 05 Side panel with arm support, height-adjustable



MF 90 Caster fork, standard



MD 50 Push handle, standard, short



MB 03 Single-panel leg support, angleand depth-adjustable



ME 50 Arm support, padded, height-adjustable, swing-away



MD 53 Push handle, telescoping, short



MB 06 Tube leg support, fixed



ME 02 Clothing guard side panel, aluminium



MB 73 Lateral heel blocks

Wheel locks					
MH 01		Knee lever wheel lock	Inclusive		
MH 13		Knee lever wheel lock, enhanced	£372.00		
MH 05		Scissor wheel lock	£194.00		
Wheel lock accessori	ies				
MH 10		Wheel lock lever extension	£39.00		
Back support height	in cm	1			
22.5 25]27.5 🛛 30 🔲 32.5 🛄 35 🔲 37.5 🔲 40 🛄 42.5 🛄 45 🛄 47.5	50		
Back support system	ı				
MD 10		Straight back support tube, folding onto the seat surface	Inclusive		
MD 12		Straight back support tube, fixed	£102.00		
Back support uphols	tery				
MD 04		Upholstery, standard	Inclusive		
MD 03		Upholstery, adaptable, padded	Inclusive		
MD 25		Adaptable/height-adjustable upholstery including push handles, long (adjustment range = 10 cm; \geq BH 27.5 cm)	£238.00		
MD 26		Adaptable/height-adjustable upholstery including push handles, short (adjustment range = 10 cm; \geq BH 27.5 cm)	£248.00		
MD 40		Fixed back support plate (≥ BH 30 cm)	£99.00		
Push handles					
MD 50		Standard, short (≥ BH 25 cm)	Inclusive		
MD 51		Standard, long (≥ BH 25 cm)	Inclusive		
MD 53		Telescoping, short (≥ BH 25 cm)	£166.00		
MD 52		Telescoping, long (≥ BH 25 cm)	£166.00		
MD 55		Height-adjustable/removable (≥ BH 30 cm)	£201.00		
MD 56		Folding (≥ BH 30 cm)	£142.00		
MD 59		Without	Inclusive		
Side panels					
ME 01		Side panel, aluminium	Inclusive		
ME 02		Clothing guard, aluminium	£164.00		
ME 03		Plastic clothing guard with different setting options	£156.00		
ME 04		Carbon clothing guard with different setting options	£618.00		
ME 05		Side panel with arm support, height-adjustable	£270.00		
Side panel accessorie	es				
ME 50		Arm support, padded, swing-away, different height setting options	£225.00		
ME 51		Neoprene insert for clothing guard	£26.00		
ME 61		Swivel unit for channel forearm pads, for mounting on right side	£257.00		
ME 62		Swivel unit for channel forearm pads, for mounting on left side	£257.00		
Seat upholstery					
MC 13		Upholstery, standard	Inclusive		
MC 14		Upholstery, adaptable	£111.00		
MC 19		Fixed seat plate	£187.00		



MG 100 Graphic



MG 101 Miracle



MG 102 Network



MG 103 Robots



MG 104 Spectrum

Seat cushion			
MC 01		Standard (seat cushion thickness 5 cm)	£98.00
MC 02		Cubic Foam (seat cushion thickness 5 cm)	£141.00
MC 05		Evolight (seat cushion thickness 6 cm, up to 125 kg/275 lb)	£201.00
MC 20		Terra (seat cushion thickness 10 cm)	£188.00
MC 21		Terra Aquos (seat cushion thickness 10 cm)	£226.00
MC 22		Terra Flair (seat cushion thickness 10 cm)	£566.00
MC 23		Cloud (seat cushion thickness 10 cm)	£553.00
MC 29		Livo (seat cushion thickness 5 cm)	£82.00
MC 30		Evoflair (seat cushion thickness 8 cm)	£303.00
Lower leg lengt	h in cm (w	vithout seat cushion)	
Desired setting:		(available setting range 20 – 50 cm)	
Leg support bar	options		
MB 40		Short (39 – 44 cm)	Inclusive
MB 42		Long (39 – 49 cm)	Inclusive
Leg supports			
MB 03		Single panel leg support, angle-adjustable	Inclusive
MB 06		Tube leg support, rigid	£116.00
MB 20		Single-panel leg support, angle-adjustable (for short lower leg length: 20 – 39 cm)	£177.00
Leg support acc	essories		
MB 71		Leg fixation (calf band)	£26.00
MB 73		Lateral heel blocks	£77.00
Other accessorie	es		
MZ 51		Lap belt with metal buckle	£101.00
MZ 52		Tool kit	£51.00
Head support		·	
MD 22		Attachment for head support mounting kit	£135.00
MZ 61		Mounting kit for head support, horizontal (max. loading capacity 125 kg)	£184.00
MZ 62		Mounting kit for head support, horizontal and vertical (max. load capacity 125 kg)	£313.00
MZ 63		Head support, complete incl. mounting kit, horizontal and vertical (max. load capacity 125 kg)	£361.00
Spoke protector	r		
MG 90		Spoke protector, transparent	£152.00
MG 100		Spoke protector, Graphic decor	£220.00
MG 101		Spoke protector, Miracle decor	£220.00
MG 102		Spoke protector, Network decor	£220.00
MG 103		Spoke protector, Robots decor	£220.00
MG 104		Spoke protector, Spectrum decor	£220.00
L	1		

Inclusive Inclusive Inclusive Inclusive
Inclusive
Inclusive
menusive
Inclusive
£428.00
£428.00
£428.00
£428.00
£114.00
£33.00
£10.00

£446.00

£66.00

MZ 92

MZ 93

Wheel blades (mini-skis for caster wheels)

Wheelchair backpack

Technical data

Overall length (i	n cm)						
Seat depth	Lower	22" drive wheel		24" drive wheel		25" drive wheel	
	leg length min./max.	Front axle position	Rear axle position	Front axle position	Rear axle position	Front axle position	Rear axle position
30	17	59	67	61.5	69.5	62.5	70.5
	50	66.5	74.5	69	77	70	78
32	17	61	69	63.5	71.5	64.5	72.5
	50	68.5	76.5	71	79	72	80
34	17	63	71	65.5	73.5	66.5	74.5
	50	70.5	78.5	73	81	74	82
36	17	65	73	67.5	75.5	68.5	76.5
	50	72.5	80.5	75	83	76	84
38	17	67	75	69.5	77.5	70.5	78.5
	50	74.5	82.5	77	85	78	86
40	17	69	77	71.5	79.5	72.5	80.5
	50	76.5	84.5	79	87	80	88
	17	71	79	73.5	81.5	74.5	82.5
42	50	78.5	86.5	81	89	82	90
	17	73	81	75.5	83.5	76.5	84.5
44	50	80.5	88.5	83	91	84	92
	17	75	83	77.5	85.5	78.5	86.5
46	50	82.5	90.5	85	93	86	94
	17	77	85	79.5	87.5	80.5	88.5
48	50	84.5	92.5	87	95	88	96
50	17	79	87	81.5	89.5	82.5	90.5
	50	86.5	94.5	89	97	90	98

With wheelbase extension - rear axle position + 8 cm

Overall width with drive wheel with hollow rim				
28	45			
30	47			
32	49			
34	51			
36	53			
38	55			
40	57			
42	59			
44	61			